

OPERATING MANUAL

Gilson Silent Sifter® and Gilson Silent Sifter® II

SS-21/21F • SS-22/22F





SS-21 SS-22

Rev: 03/2022

SAFETY INSTRUCTIONS

Whether you are the owner, employer, operator, or maintenance person for this machine, safety is your responsibility. You are responsible for operating and maintaining this equipment in compliance with these instructions and for using common sense. Review and completely understand the operating and safety instructions before using this machine.

WARNING!



This device operates on electric current. Improper operation could result in electric shock, electrocution, or an explosion!

- ALWAYS ensure the motor and other electrical components are properly configured for your intended use and available power source. The Gilson SS-21 and SS-22 Rotary Sifter(s) comes with a 1/4hp motor wired for 115V/60Hz. Motors are NOT explosionproof.
- 2. ALWAYS check electrical wiring for loose connections and for pinched or frayed wiring.
- 3. **ALWAYS** use the factory-installed three-pronged plug. Connect the machine to a properly wired and grounded three-pronged receptacle. Make sure the cord is located where no one will trip or get tangled in it.
- 4. **ALWAYS** disconnect and lock out power supply before performing maintenance and repairs.

WARNING!

WARNING: DO NOT operate the machine without having all covers and cabinet in place.

WARNING: Stop the machine immediately if excessive noise, vibration or machine movement occurs.

WARNING: The electric motor on this machine has internal thermal protection. If the motor shuts off from overload, the machine

may restart by itself after cooling off, unless the machine is unplugged during cool-down.

WARNING: ALWAYS unplug or disconnect machine from the power source when the unit is not in operation.

WARNING: Keep all parts of your body away from moving parts of the machine while it is operating.

WARNING: ALWAYS wear safety glasses and recommended hearing protection when operating, maintaining, or repairing this

machine.

Table of Contents

		Page
	Safe	ety Instructions 2
	Tab	le of Contents 3
1.0	Intr	oduction 4
2.0	Unp	acking & Set-Up 4
3.0	Ope 3.1 3.2 3.3	Test Specimen & Sieve Stack Assembly
4.0	Mai	ntenance
5.0	Trou	ubleshooting 7
6.0	Spe	cifications
7.0	Part 7.1 7.2 7.3	External Parts Diagram
8.0	Part 8.1	rs List11 Parts List
9.0	9.1 9.2 9.3 9.4	litional Information12Gilson Test Sieves12Test Sieve & Screen Tray Verification & Services138in Diameter ASTM Test Sieves1512in Diameter ASTM Test Sieves16
	9.5 9.6 9.7	ISO 200/300mm Test Sieves

1.0 INTRODUCTION

GILSON SILENT SIFTER®

- Built by Gilson, backed by Gilson.
- Accurate results.
- Simple and efficient.
- Ergonomic test positioning knob.

Gilson has revamped the classic rotary sifter design and added our own innovations. This proven sieving method preferred by many DOT's is now available with Gilson-guaranteed quality and reliability.

Gilson's progressive design carries forward the best features of traditional rotary sifters and adds upgrades drawn from our expertise in particle separation technology. Faster conversion between sieve sizes, easier set up, and quieter operation all reflect the time devoted to improved design and materials.

The totally enclosed design allows safe, dust-free operation. The cabinet is oriented at an angle, and the sieve stack is simply placed inside, resting against the rollers; no clamping is required. An ergonomic knob allows easy rotation of the cabinet between the loading and testing positions. A drive roller system continuously rotates the sieve stack with particle separation assisted by tapping against the stack. The digital countdown timer with large LED display precisely times operation.

2.0 UNPACKING & SET-UP

The Gilson Rotary Sifter weighs approximately 215lbs. Use appropriate equipment and manpower to uncrate and assemble the Sifter. Wear safety glasses and work gloves.

The Gilson Sifters are shipped with the Steel Support Stand detached. The Sifter Cabinet must be installed on the Support Stand to operate properly. **DO NOT** attempt to operate the Sifter until properly assembled. See Figure 1 for components.

- 1. Remove the two halves of the Steel Support Stand from the box. Each half has a Frame Cross Rail partially bolted to the bottom rail.
- 2. Set the Support Stand halves parallel to each other on a sturdy surface. Swing each cross rail out 90° and connect to the opposite bottom rail, securing with the bolts and nuts supplied. Tighten all connections securely.
- 3. Remove the top half of the pivot post mounts from the Floor Stand and set aside.
- 4. Use two people to lift the Sifter Cabinet and carefully set it vertically on the frame so that both Pivot Posts rest in the "saddle" of the pivot post mounts. Replace the top half of the mounts and secure the bolts.

- 5. Check that all connections are secure and that the Sifter rotates properly 45° back from vertical to its testing position against the Cabinet Rotation Stops.
- 6. Carefully read and understand the rest of these instructions prior to operating the SS-21.
- For any questions or issues, please contact Gilson Technical Support at 800.444.1508, or email techsupport@gilsonco.com.

NOTE: Gilson Sifters come with a 1/4hp motor wired for 115V/60Hz, and the SS-21F and SS-22F motors are wired for 230V/50Hz. Either must be connected to a properly grounded, dedicated outlet of minimum 15 amp capacity. The motor is **NOT** explosion-proof.

3.0 OPERATING INSTRUCTIONS

NOTE: Please read and understand all safety and operating instructions for the Gilson Silent Sifter before putting it into service.

3.1 Test Specimen & Sieve Stack Assembly

The Gilson Silent Sifter* efficiently separates most free-flowing materials with particle sizes from No.4—No.200 (4.75mm—75µm). Performance on extended size ranges can be determined by experimentation. The test specimen should be large enough to be representative, without overloading any individual sieve. Maximum loading for individual sieves No.4 and finer should be no more than 200g for 8in sieves and 450g for 12in sieves, for materials with specific gravities similar to mineral aggregates. Sieves coarser than No.4 should be limited to about one particle of material for each available opening.

NOTE: Overloading on one or more sieves may result in incomplete separation, inaccurate results, or damage to the sieve cloth. Large samples should be tested as two or more batches, combining the results for final calculations.

Determine what size test sieves will be used, and adjust the Silent Sifter to the proper settings. There are two openings approximately 2in apart in the center of the cabinet bottom (see Figure 1). Insert the post of the sieve turntable into the proper opening; the opening toward the front is for 12in or 300mm diameter sieves, and the one toward the back is for 8in or 200mm diameter sieves. Set

the sieve size selector knob on the front control panel to "12" or "8". This adjusts the springs controlling the tapping hammers for the best tapping force.

In addition to the test sieves selected for the test, the sieve stack must include the appropriate receiving pan and a sieve cover. Assemble the sieve stack with the pan and finest sieves on the bottom, progressing to the coarsest sieves on top. Deposit the prepared test specimen onto the top sieve, and put the cover on.

Open the cabinet door all the way. Special heavy-duty hinges allow the door to swing 170° for complete and easy access to the interior. Carefully place the entire sieve stack with sample on the sieve turntable in the Silent Sifter, resting the stack against the rubber-covered rollers in the back of the cabinet. Use the ergonomic knob on the side of the case to tilt the cabinet back against the cabinet rotation stops to its operating angle of approximately 45°. Taller operators may find it more convenient to load the sieve stack with the cabinet already tilted back. Close the cabinet door completely.

NOTE: Before starting a test cycle, the cabinet must be tilted back against the rotation stops. Failure to do this may result in incomplete separation or loss of the test specimen.

NOTE: The Door Safety Switch prevents operation of the Sifter and Timer until the cabinet door is completely closed. Disabling this switch makes operation of the Sifter dangerous and voids the warranty.

3.2 Timer Set-Up & Operation

This unit is equipped with an easy-to-operate Gilson interval count-down timer. The timer has a large 0.6in LED display and will operate in four different modes. It is powered by line voltage and will work on power supplies from 100—265 VAC, 50/60Hz, with up to 20 amps Inductive or Resistive current.

NOTE: The motor controlled by the timer is restricted to operating on a limited electrical supply range. Check carefully to insure compatibility with your electrical supply.

Current timer mode is indicated by the four red LED's on the timer face:

A = MMSS (99min:59sec x 1 second)

B = HHMM (99hr:59min x 1 minute)

C = SSSS (9999sec x 1 second)

D = MMMM (9999min x 1 minute)

(H is for hours, M for minutes, and S for seconds.) To adjust the timer mode, press and hold both <UP> and <DOWN> keys at the same time until the display shows the mode. Once the mode letters are displayed, press <UP> or <DOWN> to change modes. Press <START/STOP> to accept new mode.


The time required to complete a test will vary depending upon the physical characteristics of the test material. Most separations will be complete in ten minutes or less. It may require experimentation to determine the optimum test time for a particular material.

To set the run time, press either < UP> or < DOWN>. The first digit on the right hand side will flash in half-second intervals. Press either arrow key to adjust to the desired value. To enter the displayed digit and move to the next, press < START/STOP>. Once the last digit on the left is entered, the timer is ready to start.

Insure the cabinet is rotated back to its operating angle of 45°, then Press < START/STOP > to initiate the current run program. Once running, pressing < START/STOP > again will pause the timer with the current amount of time remaining on screen. When allowed to time-out, the timer beeps and displays DONE. Press any key to reset the timer and prepare it for the next cycle. Setting and Mode values are saved automatically.

NOTE: Opening the cabinet door in the middle of a test cycle shuts off all power to the timer and motor. When the door is closed again, the timer will be reset to the originally programmed time interval.

When the test cycle is complete, open the cabinet door and remove the sieve stack for weight determinations.



4.0 MAINTENANCE

Before performing maintenance or repairs on the sieve shaker, **ALWAYS** read and understand the safety, operating, and maintenance instructions.

5.0 TROUBLESHOOTING

GILSON SILENT SIFTER & SILENT SIFTER* II TROUBLESHOOTING					
Symptoms	Possible Causes	Solutions			
	Power disconnected.	Reconnect to power supply.			
No power to display, machine will not operate.	Door not closed completely.	Close door completely.			
machine will not operate.	Faulty door safety switch.	Check connections and/or replace door safety switch.			
	Faulty connections/wiring.	Trace circuits with electrical meter.			
Display is lit, but motor does not run.	Faulty timer.	Diagnose timer output/connections.			
but motor does not run.	Faulty motor.	Replace motor.			
	Loose or broken drive belt.	Adjust tension or replace belt.			
Display is lit, motor runs, but machine does not	Pulley(s) loose on shaft(s).	Tighten set screws on shaft bearings.			
operate properly.	Turntable installed in wrong opening.	Install turntable in correct opening.			
, , ,	Sieve size selection knob not set correctly.	Set selection knob to correct size.			
	Sieve stack not seated properly.	Seat sieve stack properly.			
Excessive noise and vibration.	Turntable installed in wrong opening.	Install turntable in correct opening.			
excessive noise and vibration.	Improperly adjusted or broken drive components.	Check belts, pulleys, bearings and rods. Adjust or replace as required.			
	Sieve size selection knob not set correctly.	Set selection knob to correct size.			
Excessive loss of specimen	Damaged or deformed sieve frames or flanges.	Replace damaged or deformed sieves.			
fines during testing	Sieves not seated properly.	Seat sieves properly.			
	Damaged/out of specification sieve cloth.	Replace sieve.			
Inconsistent or	Blinded sieve mesh.	Clean sieve.			
unexpected test results.	Improper tapper operation.	Adjust or repair tappers.			
	Insufficient test time.	Increase test time.			

Contact Gilson Technical Support for assistance in diagnosis and repair of problems with the Gilson Silent Sifter.

Email: techsupport@gilsonco.com or Call: 800.444.1508

6.0 SPECIFICATIONS

Particle Size Range: No.4—No.200 (4.75mm—75µm) Nominal (Extended ranges possible, depending on material type.

Sieve Capacity: 8in or 200mm Diameter

10 Full-Height 20 Half-Height

12in or 300mm

6 Full-Height

10 Intermediate-Height

13 Half-Height

Controller: Gilson Count-Down Timer, 99min:59sec x 1sec. (Maximum 99hr:59min x 1min).

Motor: 1/4hp, 1725rpm, Continuous Duty

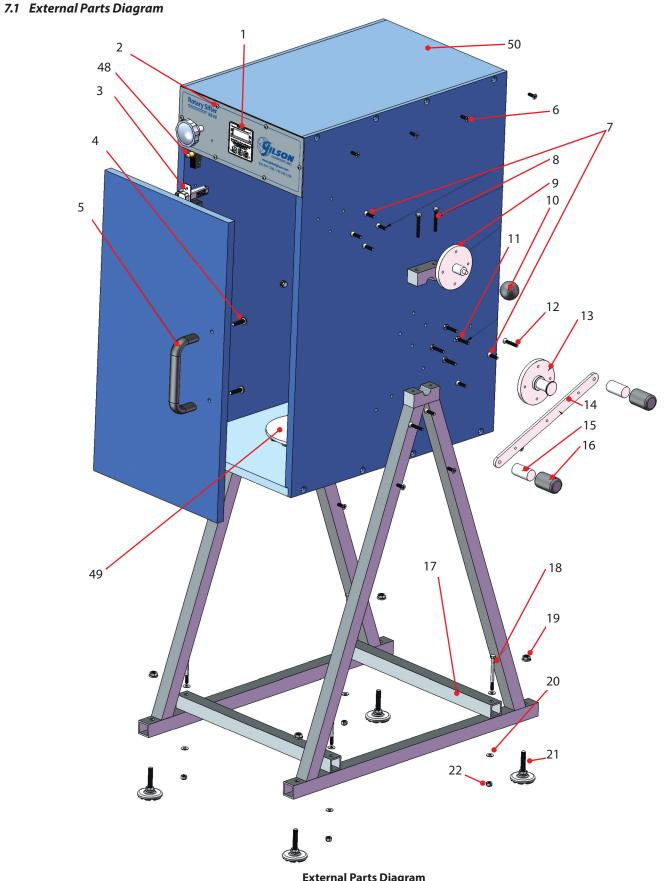
Power Requirements: 115V/60Hz AC

Dimensions: 19x24x58in (483x610x1473mm), WxDxH

Weight: 195lb (88kg) **Ship Weight:** 215lb (98kg)

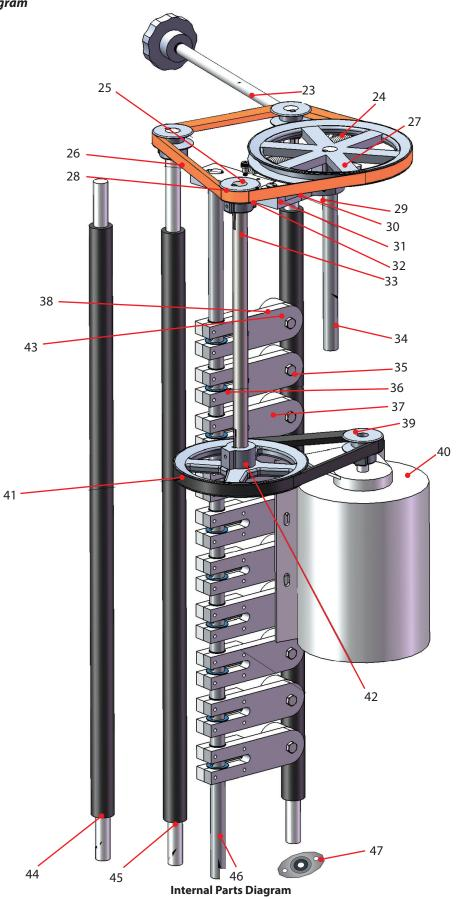
Gilson Silent Sifters*: SS-21 & SS-22 Gilson Company, Inc.

7.0 PARTS DIAGRAMS & ELECTRICAL SCHEMATIC



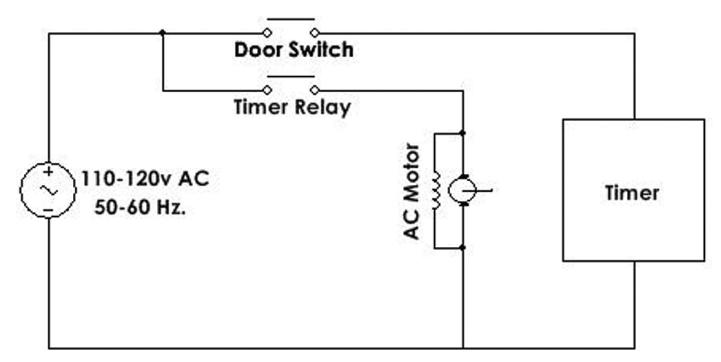
External Parts Diagram Page 8

7.2 Internal Parts Diagram

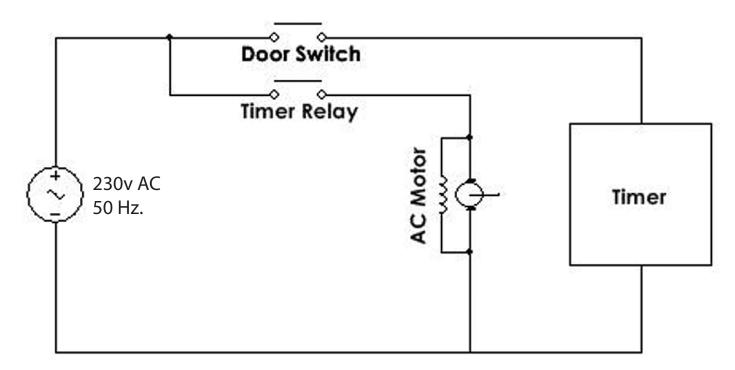


Page 9

7.2 Electrical Schematic



Electrical Schematic



SS-21F & SS-22F Electrical Schematic

8.0 PARTS LIST

8.1 Parts List

Item No.	Part No.	No. Req'd	Description
1	SSA-76	1	Timer/Controller
2	WGSW-832050TPMSS	6	Machine Screw (#8-32 x 0.5in Lg.)
3	WGRA-HINGE_MALE	2	Door Hinge Male
3	WGRA-HINGE_FEMALE	2	Door Hinge Female
4	WGSW-516125HHMSS	2	Machine Screw (5/16-18 x 1.25in Lg.)
5	WGRA-DOORHANDLE	1	Door Handle
6	WGSW-252075FAMSB	16	Machine Screw (1/4-20 x 0.75in Lg.)
7	WGSW-252100FPMZP	7	Machine Screw (1/4-20 x 1in Lg.)
8	WGSW-252175HHPSZ8	4	Bolt (1/4-20 x 1.75in Lg.)
9	WGRA-PULLHANDLE	1	Mount For Pull Handle
10	WGRA-PULLKNOB	1	Pull Handle Knob
11	WGSW-252125HHMSS	8	Bolt (1/4-20 x 1.25in Lg.)
12	WGSW-252150FPMZP	2	Machine Screw (1/4-20 x 1.5in Lg.)
13	WGRA-ROTATEPOST	2	Pivot Post
14	WGRA-GUIDEBRKT	1	Tilt Guide
15	WGRA-STOPPER	2	Tilt Stop
16	WGRA-STPRCAPS	2	Tilt Stop Cap
17	WGRA-CROSSRAIL	2	Frame Cross Rail
18	WGSW-252300HHPSZ	4	Bolt (1/4-20 x 3in Lg.)
19	WGNT-375HWSESS	4	Self Locking Nut (3/8-16)
20	WGWA-250FLNOSS	8	Washer (1/4in)
21	WGMD-LEV.FEET	4	Foot
22	WGNT-252HXNYSS	4	Lock Nut (1/4-20)
23	WGRA-SPRINGROD	1	Tensioner Rod
24	WGRA-SPRING	2	Tension Spring
25	WGSW-SB-024025038CAMSS	2	Machine Screw (#8-32 x 4/2 Lg.)
26	WGRA-VBELTUPPER	1	Upper V-Belt (orange)
27	WGRA-700X625PULLEY	1	Cam Pulley
28	WGRA-CAMARM21	1	Cam Hammer Arm
29	WGRA-CAM	1	Cam
30	WGRA-CAMHAMMERHEAD	1	Cam Hammer Head
31	WGSW-024050TPMSS	2	Machine Screw (#10-24 x 0.375in Lg.)
32	WGRA-200X625PULLEY	3	Rod Pulley
33	WGRA-ROD13	1	Drive Shaft Rod
34	WGRA-ROD9	1	Cam Rod
35	WGSW-252088HHMSZ	10	Bolt (1/4-20 x 7/8in Lg.)
36	WGRA-NYLINER	20	Nylon Spacer
37	SSA-72	10	Hammer Assembly
38	SSA-74	10	Hammer Head
39	WGRA-175X500PULLEY	1	Motor Pulley
40	WGRA-MOTOR	1	Motor, 115v/60Hz
40	WGRA-MOTOR-F	1	Motor, 230v/50Hz
41	WGRA-VBELTLOWER	1	Lower V-Belt
42	WGRA-600X625PULLEY	1	Drive Pully
43	SSA-12	10	Cover for Tapper
44	WGRA-IDLERASSY	1	Idle Rod and Cover
45	WGRA-DRIVERASSY	2	Driver Rod and Cover
46	WGRA-HAMMERROD	1	Hammer Rod
47	WGRA-FLANGEBEARING	12	Flange Bearing
48	WGRA-SWITCHASSY	1	Door Switch
49	WGRA-TURNTABLEASSY	1	Sieve Turn Table
50	WGRA-TOPCOVER	1	Top Cover
J0	I MOUVE TO LOAFU	<u>'</u>	1 TOP COVER

9.0 ADDITIONAL INFORMATION

9.1 Gilson Test Sieves

Gilson stocks the widest range and largest quantity of sieves of any major supplier. Immediate shipment is available for all popular sizes. Custom sieves with special diameters and stacking heights are also available.

ASTM Sieves meet the requirements of ASTM E11. ISO Sieves meet ISO 565 specifications with tolerances to ISO 3310-1. All are serial numbered and supplied with a certificate of manufacturing conformance.

ASTM and ISO Test Sieves are categorized in three different classes.

- Compliance Test Sieves are supplied with a basic certificate of manufacturing conformance. All Gilson Test Sieves meet Compliance grade requirements.
- **Inspection Test Sieves** have a specified number of openings measured and reported for each sieve.
- Calibration Test Sieves have two to three times as many openings measured on each sieve, and are supplied with more detailed documentation.

Mesh Opening

Opening Sizes are listed using standard millimeter (mm) or micrometer (μ m) descriptions, as well as traditional inch and number designations where appropriate. Gilson offers all mesh sizes, but not all sizes are available in every frame diameter. Common coarse sizes are also listed. Normally, every second or fourth size is used, although precision testing may require

consecutive sizes. Additional sieves are often inserted into the sequence to avoid overloading of individual sieves or to better define a particular size range.

ISO Sieve Cloth can be mounted in 8in (203mm) frames when special-ordered. These items are nonreturnable when supplied as ordered.

Frame Diameter

Frames should accommodate the entire sample volume with enough surface area to avoid overloading individual sieves. The diameter selected must also fit the sieve shaker being used. Gilson stocks most common sizes. Inquire for custom sizes.

Frame Height

Sieve frames are designated as Full-Height or Half-Height. Intermediate-Height sieves are also available for 3in and 12in diameters. Half or Intermediate-Height frames allow a greater number of sieves to be used when stack height is limited. Full-Height frames allow free movement of larger particles during agitation for more efficient separation. ISO Test Sieves are fitted with black rubber O-Rings.

Frame and Cloth Material

- Stainless Steel Frame with Stainless Steel Cloth assures a sieve with the longest possible service life. This is the best choice where contamination, sanitation or extreme wear is an issue.
- Brass Frame with Stainless Steel Cloth is a popular choice that offers extended service and cost-effectiveness.
- · Brass Frame with Brass Cloth is economical for light-duty

Sieve Frame Heights & Particle Topsize Limits						
Sie	eve	Frame	Height	Particle Topsize		
Diameter	Frame Designation	Stacked	Overall	Recommended	Limit	
3in (75mm)	FH	1-1/8	1-3/4	No.8	3/8in	
	IH	1	1-1/2	No.8	3/8in	
	HH	5/8	1-1/4	No.8	1/4in	
6in (152mm)	FH	1-7/8	2-5/8	No.4	1/2in	
	HH	1-1/8	1-7/8	No.4	3/8in	
8in (203mm)	FH	2-1/8	2-5/8	No.4	1/2in	
	HH	1-1/8	1-5/8	No.4	3/8in	
200mm	FH	2-1/8	2-5/8	No.4	1/2in	
	HH	1-1/8	1-5/8	No.4	3/8in	
10in (254mm)	FH	3-1/8	4	3/8in	3/4in	
12in (305mm)	FH	3-3/8	4-1/4	1/2in	1in	
	IH	2-1/8	3	1/2in	3/4in	
	HH	1-3/4	2-5/8	1/2in	1/2in	
300mm	FH	2-1/2	3	1/2in	3/4in	
	HH	1-1/2	2	1/2in	1/2in	
18in (457mm)	FH	4-1/4	5-1/2	1-1/2in	2in	

applications. Coarse-series sieves are not available with brass cloth.

Backing Cloth

Back-up cloth prevents sagging or tearing of expensive fine stainless steel mesh. Unsatisfactory service life from a sieve would suggest replacement by a sieve built with backing cloth. To order, add the code "BU" to the model number of the sieve. These sieves are made-to-order, have longer delivery times and are non-returnable.

Pans and Covers

- Pans collect fines at the bottom of the sieve stack. Extended-Rim pans are also available to insert into the middle of a stack, allowing two samples to be tested at once.
- Covers are not necessary with most Gilson sieve shakers, but may be needed if using a different shaker or shaking by hand. The Cover-with-Ring has a wire finger loop in the center to facilitate removal.

Gilson Sieve Verification Services

Gilson Verification can be performed on any test sieve or Gilson screen tray, used or new. These services are ordered by specifying the appropriate model number given in our listing for Test Sieve and Screen Tray Verification and Services. An optical comparator with NIST traceable calibration measures opening sizes and wire diameters on each sieve, and a statistical analysis assures the standard deviations are within ASTM or ISO requirements for Inspection or Calibration grades. Sieves, trays, or wire cloth units are not included in the purchase price of the verification services. Because wire cloth stretches, sags, or tears, and abrasive materials can reduce wire diameters, a verification process should also be set up to regularly verify that working sieves still meet the specifications. These measurements can be taken directly using calipers or an optical comparator, by testing with Standard Reference Materials, or by returning to Gilson for Re-Verification. To verify used sieves, contact a Gilson customer service representative for shipping instructions.

Standard Reference Materials (SRM's)

Sieve Reference Materials are precision glass beads or powders for performance testing of sieves. They are traceable to the National Institute of Standards and Technology (NIST), or European Community Bureau of Reference (BCR). SRM's fit easily into internal quality programs following guidelines in ASTM E 2427, Sieve Acceptance by Performance Testing. User-Prepared Reference Materials can also be utilized under E 2427 in the same manner as SRM's. Because user materials are non-standard, they are not traceable and require much more handling. In addition, the user must determine acceptable tolerances for statistical analysis.

Sieve Shakers

The proper sieve shaker saves considerable time and effort, and yields superior accuracy, consistency, and repeatability compared to manual shaking methods for particle sizing. Effective agitation lifts all particles off the sieve cloth, reorients them, and allows

them to be repeatedly "tried" to different openings at different angles. Careful review of shaker specifications allows optimal choices for different materials and applications. Greater sample volumes and large particle topsize may indicate selection of Gilson Test-Master[®], Testing Screen or Porta-Screen[®] models for efficient processing.

9.2 Test Sieve & Screen Tray Verification & Services

There have been extensive revisions to the newest version of ASTM standard E 11, *Specification for Wire Cloth and Sieves for Testing Purposes*. Gilson is leading the way in educating our customers about the new specification and making these new products available. The new specification affects all test sieves, screen trays, and wire cloth, and changes the way the mesh openings are evaluated by looking at the statistical distribution of aperture sizes, rather than just the average opening sizes. In addition to a more accurate and reliable system of evaluation, the new system also allows compatibility with ISO 565 and 3310-1 requirements. There are now three grades, or classes of ASTM or ISO test sieves available; Compliance, Inspection and Calibration.

- Compliance Test Sieves are manufactured with wire cloth that has been inspected and measured in roll or sheet quantities prior to being cut and mounted in the individual sieve frames. Opening sizes are not measured in individual sieves. Each Compliance sieve is supplied with a certificate of manufacturing compliance, but no statistical documentation is given. Compliance sieves are designed for applications where a basic, reliable degree of accuracy and repeatability are sufficient.
- Inspection Test Sieves have a specified number of openings measured in each sieve after the cloth is mounted in the frame. There is a 99% confidence level that the standard deviation of these openings is within the maximum allowed by ASTM. Inspection Sieves are a good choice in applications where accuracy and repeatability are critical. Each Inspection Sieve consists of a Compliance Sieve with added Inspection Sieve Verification service.
- Calibration Test Sieves have about twice as many openings measured as Inspection Sieves. The higher number of openings measured on each sieve increases the confidence level to 99.73% that the standard deviation of these openings is within the maximum allowed by ASTM. Calibration Sieves should be used in applications where a very high degree of accuracy is required. Each Calibration Sieve consists of a compliance sieve with added Calibration Sieve Verification service.

New Gilson Test Sieves are guaranteed to meet the requirements of ASTM or ISO for Compliance, Inspection or Calibration grades as ordered, but for continued assurance of performance, procedures should be in place to regularly check working sieves as they age. Wire cloth stretches, sags, or even tears, and abrasive materials reduce wire diameter, causing an increase in opening size and loss of accuracy over time.

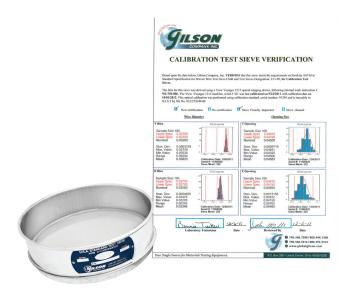
These same verification services are also available for screen trays used in Gilson Testing Screens, Test-Master*, Porta-Screen* and Gilso-Matic* machines.

Gilson Reverification Services can be performed on used ASTM or ISO Test Sieves or Screen Trays. An optical comparator with NIST traceable calibration measures opening and wire diameter sizes on each sieve. Certification reports are produced for the appropriate grade. These services are available for all ASTM and ISO sieve sizes and types, and are ordered by specifying model numbers for Inspection Sieve Verification, or Calibration Sieve Verification. Sieves are not included in the purchase price. When verifying used sieves, contact a Gilson customer service representative for shipping instructions.

Master-Matched Sieves are ASTM 8in diameter stainless wovenwire sieves from No.8 (2.36mm) to No.325 (45 μ m) that have been measured and shown to closely match a set of master sieves maintained by Gilson in a reference laboratory. Master-Matched Sieves from Gilson are always matched to the same master set, assuring that one sieve is very close to another. Master-Matched Sieves are also certified to meet ASTM E 11, so additional verification is not normally necessary. Master-Matching is done using special standard reference materials, sized for each sieve. Each sieve is performance tested to insure it yields $\pm 2\%$ by weight of the value of the master sieve.

Ordering

All Gilson test sieves meet ASTM or ISO requirements for Compliance Test Sieves. Ordering additional verification services for each individual sieve upgrades them to meet Inspection or Calibration specifications.



GV-65 Calibration Verification shown with Sieve



Certificate of E 11 Compliance for all Sieves

Test Sieve & Screen Tray Verification & Services					
Description	Model				
Inspection Test Sieve Verification, ASTM E11	GV-60				
Calibration Test Sieve Verification, ASTM E11	GV-65				
Inspection Test Sieve Verification, ISO 565 and 3310-1	GV-62				
Calibration Test Sieve Verification, ISO 565 and 3310-1	GV-63				
Inspection Screen Tray Verification, ASTM E11	GV-61				
Calibration Screen Tray Verification, ASTM E11	GV-66				
Inspection Screen Tray Verification, ISO 565 and 3310-1	GV-64				
Calibration Screen Tray Verification, ISO 565 and 3310-1	GV-67				
Master-Matched Sieves	MM-70				

9.3 8in Diameter ASTM Test Sieves

8IN DIAMETER ASTM TEST SIEVES Brass Cloth Stainless Cloth **Stainless Cloth Brass Frame Brass Frame** Stainless Frame **ASTM** Half Ht. Full Ht. Half Ht. Full Ht. Half Ht. Full Ht. V8CF 4" V8SF 4" 4in 100.0mm V8CH 4" 3-1/2in 90mm V8CF 3-1/2' V8CH 3-1/2' V8SF 3-1/2' V8CF 3" V8CH 3' V8SF 3" 75mm 3in 2-1/2in V8CF 2-1/2" V8CH 2-1/2" V8SF 2-1/2" 63mm 2.12in 53mm V8CF 2.12" V8CH 2.12" V8SF 2.12" 2in 50.0mm V8CF 2" V8CH 2" V8SF 2" 1-3/4in 45.0mm V8CF 1-3/4" V8CH 1-3/4" V8SF 1-3/4" 1-1/2in 37.5mm V8CF 1-1/2' V8CH 1-1/2' V8SF 1-1/2' **COARSE SERI** V8SF 1-1/4' 1-1/4in 31.5mm V8CF 1-1/4' V8CH 1-1/4' 1.06in 26.5mm V8CF 1.06" V8CH 1.06' V8SF 1.06" 25.0mm 1in V8CF 1" V8CH 1" V8SF 1" V8SH 1" 7/8in 22.4mm V8CF 7/8" V8CH 7/8" V8SH 7/8" V8SF 7/8" 3/4in 19.0mm V8CF 3/4" V8CH 3/4" V8SF 3/4" V8SH 3/4" 5/8in V8CF 5/8" V8CH 5/8" V8SF 5/8" V8SH 5/8" 16.0mm 0.530in 13.2mm V8CF 0.530" V8CH 0.530" V8SF 0.530" V8SH 0.530" V8CF 1/2" V8CH 1/2" V8SF 1/2" 1/2in 12.5mm V8SH 1/2" 7/16in 11.2mm V8CF 7/16" V8CH 7/16' V8SF 7/16' V8SH 7/16" 3/8in 9.5mm V8CF 3/8" V8CH 3/8" V8SF 3/8" V8SH 3/8" 5/16in 8.0mm V8CF 5/16" V8CH 5/16" V8SF 5/16" V8SH 5/16" V8CF 0.2651 V8SF 0.265" 0.265in 6.7mm V8CH 0.265 V8SH 0.2651 1/4in 6.3mm V8CF 1/4" V8CH 1/4" V8SF 1/4" V8SH 1/4" No.3-1/2 5.6mm V8BF #3-1/2 V8BH #3-1/2 V8CF #3-1/2 V8CH #3-1/2 V8SF #3-1/2 V8SH #3-1/2 V8BF #4 V8BH #4 V8CF #4 V8SF #4 4.75mm V8CH #4 V8SH #4 No.4 V8BF #5 V8BH#5 V8CF #5 V8SF #5 V8SH #5 No.5 4.0mm V8CH #5 V8BF #6 V8BH #6 No.6 3.35mm V8CF #6 V8CH #6 V8SF #6 V8SH #6 V8SF 1/8" 1/8in¹ 3.18mm V8CF 1/8" V8CH 1/8" V8SH 1/8" V8CF #7 V8CH #7 V8SF #7 V8SH #7 No.7 2.8mm V8BF #7 V8BH #7 V8CF #8 V8CH #8 V8SF #8 V8SH #8 No.8 2.36mm V8BF #8 V8RH #8 No.10 2.0mm V8CF #10 V8CH #10 V8SF #10 V8SH #10 V8BF #10 V8BH #10 No.12 1.7mm V8CF #12 V8CH #12 V8SF #12 V8SH #12 V8BF #12 V8BH #12 No.14 1.4mm V8BF #14 V8CF #14 V8CH #14 V8SF #14 V8SH #14 V8BH #14 V8BF #16 V8BH #16 V8CF #16 V8SF #16 No.16 1.18mm V8CH #16 V8SH #16 No.18 1.0mm V8BF #18 V8BH #18 V8CF #18 V8CH #18 V8SF #18 V8SH #18 No.20 850µm V8BF #20 V8BH #20 V8CF #20 V8CH #20 V8SF #20 V8SH #20 V8BF #25 No.25 710µm V8BH #25 V8CF #25 V8CH #25 V8SF #25 V8SH #25 V8BF #30 No.30 600µm V8BH #30 V8CF #30 V8CH #30 V8SF #30 V8SH #30 No.35 500µm V8BF #35 V8BH #35 V8CF #35 V8CH #35 V8SF #35 V8SH #35 V8BF #40 V8BH #40 V8CF #40 V8SF #40 V8SH #40 425 V8CH #40 No.40 No.45 355µm V8BF #45 V8BH #45 V8CF #45 V8CH #45 V8SF #45 V8SH #45 V8BF #50 No.50 300µm V8BH #50 V8CF #50 V8CH #50 V8SF #50 V8SH #50 **NE SERI** No.60 250µm V8BF #60 V8BH #60 V8CF #60 V8CH #60 V8SF #60 V8SH #60 V8BF #70 V8BH #70 V8CF #70 V8CH #70 V8SF #70 No.70 212um V8SH #70 No.80 V8BF #80 V8BH #80 V8CF #80 V8CH #80 V8SF #80 V8SH #80 180µm V8BF #100 No.100 150µm V8BH #100 V8CF #100 V8CH #100 V8SF #100 V8SH #100 No.120 125µm V8BF #120 V8BH #120 V8CF #120 V8CH #120 V8SF #120 V8SH #120 No.140 106µm V8BF #140 V8BH #140 V8CF #140 V8CH #140 V8SF #140 V8SH #140 V8BF #170 V8SF #170 V8BH #170 V8CF #170 V8CH #170 No.170 90µm V8SH #170 V8BF #200 No.200 75µm V8BH #200 V8CF #200 V8CH #200 V8SF #200 V8SH #200 V8BF #230 V8BH #230 V8CF #230 V8CH #230 V8SF #230 V8SH #230 No.230 63µm No.270 53µm V8BF #270 V8BH #270 V8CF #270 V8CH #270 V8SF #270 V8SH #270 V8BF #325 V8CF #325 V8SF #325 No.325 V8BH #325 V8CH #325 V8SH #325 45um No.400 38µm V8BF #400 V8BH #400 V8CF #400 V8CH #400 V8SF #400 V8SH #400 No.450 $32 \mu m$ V8CF #450 V8CH #450 V8SF #450 V8SH #450 V8CF #500 V8CH #500 V8SF #500 V8SH #500 No.500 25µm V8CF #635 V8CH #635 V8SF #635 V8SH #635 No.635 20um Regular Pan V8BFXPN V8BHXPN V8BFXPN V8BHXPN V8SFXPN V8SHXPN Extended Rim Pan V8BFXPF **V8BHXPF** V8BHXPE V8BHXPE **V8SFXPE** V8SHXPE Regular Cover V8BFXCV V8BFXCV V8SFXCV V8BFXCR V8BFXCR V8SFXCR Cover with Ring



8in Round Test Sieves



SS-21

¹ Not a standard ASTM E11 size.

9.4 12in Diameter ASTM Test Sieves

					12111 01711111		EST SIEVES				
	ASTM		ASTM Brass Frame			Stainless Cloth Brass Frame			Stainless Cloth Stainless Frame		
			Full Ht.	Inter. Ht.	Half Ht.	Full Ht.	Inter. Ht.	Half Ht.	Full Ht.	Inter. Ht.	Half Ht.
	4in 3-1/2in 3in 2-1/2in 2.12in	100.0mm 90.0mm 75.0mm 63.0mm 53.0mm	- - - -	- - - -	- - - -	V12CF 4" V12CF 3-1/2" V12CF 3" V12CF 2-1/2" V12CF 2.12"	V12CI 4" V12CI 3-1/2" V12CI 3" V12CI 2-1/2" V12CI 2.12"	V12CH 4" V12CH 3-1/2" V12CH 3" V12CH 2-1/2" V12CH 2.12"	V12SF 4" V12SF 3-1/2" V12SF 3" V12SF 2-1/2" V12SF 2.12"	V12SI 4" V12SI 3-1/2" V12SI 3" V12SI 2-1/2" V12SI 2.12"	V12SH 4" V12SH 3-1/2 V12SH 3" V12SH 2-1/2 V12SH 2.12
E SERIES	2in 1-3/4in 1-1/2in 1-1/4in 1.06in	50.0mm 45.0mm 37.5mm 31.5mm 26.5mm	- - - - -	- - - -	_ _ _ _ _	V12CF 2" V12CF 1-3/4" V12CF 1-1/2" V12CF 1-1/4" V12CF 1.06"	V12CI 2" V12CI 1-3/4" V12CI 1-1/2" V12CI 1-1/4" V12CI 1.06"	V12CH 2" V12CH 1-3/4" V12CH 1-1/2" V12CH 1-1/4" V12CH 1.06"	V12SF 2" V12SF 1-3/4" V12SF 1-1/2" V12SF 1-1/4" V12SF 1.06"	V12SI 2" V12SI 1-3/4" V12SI 1-1/2" V12SI 1-1/4" V12SI 1.06"	V12SH 2" V12SH 1-3/4 V12SH 1-1/4 V12SH 1-1/4 V12SH 1.06
COARSE	1in 7/8in 3/4in 5/8in 0.530in	25.0mm 22.4mm 19.0mm 16.0mm 13.2mm	_ _ _ _ _	- - - -	_ _ _ _ _	V12CF 1" V12CF 7/8" V12CF 3/4" V12CF 5/8" V12CF .530"	V12CI 1" V12CI 7/8" V12CI 3/4" V12CI 5/8" V12CI 0.530"	V12CH 1" V12CH 7/8" V12CH 3/4" V12CH 5/8" V12CH .530"	V12SF 1" V12SF 7/8" V12SF 3/4" V12SF 5/8" V12SF .530"	V12SI 1" V12SI 7/8" V12SI 3/4" V12SI 5/8" V12SI 0.530"	V12SH 1" V12SH 7/8" V12SH3/4" V12SH 5/8" V12SH 0.53
	1/2in 7/16in 3/8in 5/16in 0.265in	12.5mm 11.2mm 9.5mm 8.0mm 6.7mm	- - - -	- - - - -	- - - - -	V12CF 1/2" V12CF 7/16" V12CF 3/8" V12CF 5/16" V12CF .265"	V12CI 1/2" V12CI 7/16" V12CI 3/8" V12CI 5/16" V12CI 0.265"	V12CH 1/2" V12CH 7/16" V12CH 3/8" V12CH 5/16" V12CH .265"	V12SF 1/2" V12SF 7/16" V12SF 3/8" V12SF 5/16" V12SF .265"	V12SI 1/2" V12SI 7/16" V12SI 3/8" V12SI 5/16" V12SI 0.265"	V12SH 1/2" V12SH 7/16 V12SH 3/8" V12SH 5/16 V12SH 0.26
	1/4in No.3-1/2 No.4	6.3mm 5.6mm 4.75mm	_ _ _	_ _ _	_ _ _	V12CF 1/4" V12CF #3-1/2 V12CF #4	V12CI 1/4" V12CI #3-1/2 V12CI #4	V12CH 1/4" V12CH #3-1/2 V12CH #4	V12SF 1/4" V12SF #3-1/2 V12SF #4	V12SI 1/4" V12SI #3-1/2 V12SI #4	V12SH 1/4" V12SH#3-1/ V12SH #4
	No.5 No.6 1/8in ¹ No.7 No.8 No.10 No.12 No.14	4.0mm 3.35mm 3.18mm 2.8mm 2.36mm 2.0mm 1.7mm	V12BF#8 V12BF#10 V12BF#12 V12BF#14	V12BI #8 V12BI #10 V12BI #12 V12BI #14	V12BH #8 V12BH #10 V12BH #12 V12BH #14	V12CF #5 V12CF #6 V12CF 1/8" V12CF #7 V12CF #8 V12CF #10 V12CF #12 V12CF #14	V12CI #5 V12CI #6 V12CI 1/8" V12CI #7 V12CI #8 V12CI #10 V12CI #12 V12CI #14	V12CH #5 V12CH #6 V12CH 1/8" V12CH #7 V12CH #8 V12CH #10 V12CH #12 V12CH #14	V12SF #5 V12SF #6 V12SF 1/8" V12SF #7 V12SF #8 V12SF #10 V12SF #12 V12SF #14	V12SI #5 V12SI #6 V12SI 1/8" V12SI #7 V12SI #8 V12SI #10 V12SI #12 V12SI #14	V12SH #5 V12SH #6 V12SH 1/8" V12SH #7 V12SH#8 V12SH #10 V12SH #12 V12SH #14
	No.16 No.18 No.20 No.25 No.30 No.35 No.40 No.45	1.18mm 1.0mm 850µm 710µm 600µm 500µm 425µm 355µm	V12BF #16 V12BF #18 V12BF #20 V12BF #25 V12BF #30 V12BF #35 V12BF #40 V12BF #45	V12BI #16 V12BI #18 V12BI #20 V12BI #25 V12BI #30 V12BI #35 V12BI #40 V12BI #45	V12BH #16 V12BH #18 V12BH #20 V12BH #25 V12BH #30 V12BH #35 V12BH #40 V12BH #45	V12CF #16 V12CF #18 V12CF #20 V12CF #25 V12CF #30 V12CF #35 V12CF #40 V12CF #45	V12CI #16 V12CI #18 V12CI #20 V12CI #25 V12CI #30 V12CI #35 V12CI #40 V12CI #45	V12CH #16 V12CH #18 V12CH #20 V12CH #25 V12CH #30 V12CH #35 V12CH #40 V12CH #45	V12SF #16 V12SF #18 V12SF #20 V12SF #25 V12SF #30 V12SF #35 V12SF #40 V12SF #445	V12SI #16 V12SI #18 V12SI #20 V12SI #25 V12SI #30 V12SI #35 V12SI #40 V12SI #45	V12SH #16 V12SH #18 V12SH #20 V12SH #25 V12SH #30 V12SH #35 V12SH#40 V12SH #45
FINE SERIES	No.50 No.60 No.70 No.80 No.100 No.120 No.140 No.170	300µm 250µm 212µm 180µm 150µm 125µm 106µm 90µm	V12BF #50 V12BF #60 V12BF #70 V12BF #80 V12BF #100 V12BF #120 V12BF #140 V12BF #170	V12BI #50 V12BI #60 V12BI #70 V12BI #80 V12BI #100 V12BI #120 V12BI #140 V12BI #170	V12BH #50 V12BH #60 V12BH #70 V12BH #80 V12BH #100 V12BH #120 V12BH #140 V12BH #170	V12CF #50 V12CF #60 V12CF #70 V12CF #80 V12CF #100 V12CF #120 V12CF #140 V12CF #170	V12CI #50 V12CI #60 V12CI #70 V12CI #80 V12CI #100 V12CI #120 V12CI #140 V12CI #170	V12CH #50 V12CH #60 V12CH #70 V12CH #80 V12CH #100 V12CH #120 V12CH #140 V12CH #170	V12SF #50 V12SF #60 V12SF #70 V12SF #80 V12SF #100 V12SF #120 V12SF #140 V12SF #170	V12SI #50 V12SI #60 V12SI #70 V12SI #80 V12SI #100 V12SI #120 V12SI #140 V12SI #170	V12SH #50 V12SH #60 V12SH #70 V12SH#80 V12SH #10 V12SH#12C V12SH #14 V12SH #17
	No.200 No.230 No.270 No.325 No.400 No.450 No.500 No.635	75µm 63µm 53µm 45µm 38µm 32µm 25µm 20µm	V12BF #200 V12BF #230 V12BF #270 V12BF #325 ————————————————————————————————————	V12BI #200 V12BI #230 V12BI #270 V12BI #325 V12BI #400	V12BH #200 V12BH #230 V12BH #270 V12BH #325 V12BH #400	V12CF #200 V12CF #230 V12CF #270 V12CF #325 V12CF #400 V12CF #450 V12CF #500 V12CF #635	V12CI #200 V12CI #230 V12CI #270 V12CI #325 V12CI #400 V12CI #450 V12CI #500 V12CI #635	V12CH #200 V12CH #230 V12CH #270 V12CH #325 V12CH #400 V12CH #450 V12CH #500 V12CH #635	V12SF #200 V12SF #230 V12SF #270 V12SF #325 V12SF #400 V12SF #450 V12SF #500 V12SF #635	V12SI #200 V12SI #230 V12SI #270 V12SI #325 V12SI #400 V12SI #450 V12SI #500 V12SI #635	V12SH #20 V12SH #23 V12SH #27 V12SH#32! V12SH #40 V12SH #45 V12SH #50 V12SH #63
	Regular Pa Extended Regular C	Rim Pan	V12BFXPN V12BFXPE	V12BIXPN V12BIXPE V12BFXCV	V12BHXPN V12BHXPE	V12BFXPN V12BFXPE	V12BIXPN V12BIXPE V12BFXCV	V12BHXPN V12BHXPE	V12SFXPN V12SFXPE	V12SIXPE	V12SHXPI V12SHXPI

¹ Not a standard ASTM E11 size.

9.5 ISO 200/300mm Test Sieves

)/300MM TEST	SIEVES			
		Rrace)mm Stainle	ss Cloth		mm ss Cloth	
	ISO 565, 3310-1				Frame	Stainless Cloth Stainless Frame		
-		Full Ht.	Half Ht.	Full Ht.	Half Ht.	Full Ht.	Half Ht.	
COARSE SERIES	63.0mm 53.0mm 55.0mm 53.0mm 50.0mm 45.0mm 40.0mm 37.5mm 31.5mm 26.5mm 26.5mm 20.0mm 11.2mm 11.2mm 11.2mm 11.2mm 10.0mm 10	V200CF 63M V200CF 56M V200CF 55M V200CF 55M V200CF 45M V200CF 45M V200CF 37.5M V200CF 31.5M V200CF 28M V200CF 26.5M V200CF 22M V200CF 22M V200CF 22M V200CF 125M V200CF 19M V200CF 19M V200CF 19M V200CF 11.2M V200CF 11.2M V200CF 11.2M V200CF 11.2M V200CF 11.2M V200CF 10M V200CF 10M V200CF 10M V200CF 10M V200CF 9.5M V200CF 9.5M V200CF 9.5M V200CF 6.3M V200CF 5.6M V200CF 5.6M V200CF 5.6M V200CF 5.6M V200CF 5.6M V200CF 5.6M V200CF 5.6M V200CF 5.6M V200CF 4.75M V200CF 4.75M	V200CH 63M V200CH 56M V200CH 55M V200CH 53M V200CH 45M V200CH 45M V200CH 37.5M V200CH 37.5M V200CH 28M V200CH 26.5M V200CH 25M V200CH 25M V200CH 20M V200CH 18M V200CH 19M V200CH 19M V200CH 11.2M V200CH 11.2M V200CH 11.2M V200CH 11.2M V200CH 11.2M V200CH 18M V200CH 11.2M V200CH 11.2M V200CH 11.2M V200CH 11.2M V200CH 11.2M V200CH 11.2M V200CH 9.5M V200CH 9.5M V200CH 9.5M V200CH 6.7M V200CH 6.3M V200CH 5.6M V200CH 4.75M	V200SF 63M V200SF 56M V200SF 55M V200SF 55M V200SF 45M V200SF 45M V200SF 37.5M V200SF 37.5M V200SF 23.5M V200SF 28M V200SF 22M V200SF 22M V200SF 22M V200SF 22M V200SF 18M V200SF 19M V200SF 19M V200SF 11.2M V200SF 11.2M V200SF 11.2M V200SF 11.2M V200SF 11.2M V200SF 11.2M V200SF 11.2M V200SF 11.2M V200SF 10M V200SF 10M V200SF 10M V200SF 9.5M V200SF 9.5M V200SF 9.5M V200SF 6.3M V200SF 5.6M V200SF 5.6M V200SF 5.6M V200SF 5.6M V200SF 5.6M V200SF 5.6M V200SF 5.6M V200SF 5.6M V200SF 4.75M V200SF 4.75M	V200SH 63M V200SH 56M V200SH 55M V200SH 55M V200SH 45M V200SH 45M V200SH 37.5M V200SH 37.5M V200SH 28M V200SH 28M V200SH 25M V200SH 25M V200SH 25M V200SH 21M V200SH 12M V200SH 18M V200SH 19M V200SH 18M V200SH 11.2M V200SH 12.5M V200SH 13.2M V200SH 11.2M V200SH 11.2M V200SH 10M V200SH 18M V200SH 11.2M V200SH 18M V200SH 11.2M V200SH 18M V200SH 11.2M V200SH 18M V200SH 18M V200SH 18M V200SH 18M V200SH 18M V200SH 18M V200SH 18M V200SH 18M V200SH 9.5M V200SH 9.5M V200SH 6.7M V200SH 6.7M V200SH 5.6M V200SH 5.6M V200SH 5.6M V200SH 5.6M V200SH 5.6M V200SH 4.75M	V300SF 63M V300SF 56M V300SF 56M V300SF 50M V300SF 45M V300SF 45M V300SF 37.5M V300SF 37.5M V300SF 28M V300SF 22M V300SF 22M V300SF 22M V300SF 22M V300SF 125M V300SF 19M V300SF 19M V300SF 19M V300SF 11,2M V300SF 10,5M V300SF 9,5M V300SF 9,5M V300SF 6,3M V300SF 5,3M V300SF 5,3M	V300SH 63M V300SH 56M V300SH 55M V300SH 55M V300SH 45M V300SH 45M V300SH 35.5M V300SH 35.5M V300SH 35.5M V300SH 26.5M V300SH 26.5M V300SH 26.5M V300SH 20M V300SH 16M V300SH 19M V300SH 19M V300SH 11.2M V300SH 14M V300SH 11.2M V300SH 11.2M V300SH 11.2M V300SH 11.2M V300SH 11.2M V300SH 11.5M V300SH 11.5M V300SH 10M V300SH 10M V300SH 10M V300SH 10M V300SH 5.5M V300SH 5.5M V300SH 5.5M V300SH 5.5M V300SH 5.5M V300SH 5.5M V300SH 5.5M V300SH 5.5M	
FINE SERIES	4.00mm 3.55mm 3.15mm 2.80mm 2.25mm 2.15mm 2.36mm 2.25mm 2.36mm 2.24mm 2.00mm 1.80mm 1.70mm 1.60mm 1.40mm 1.25mm 1.12mm 1.00mm 900µm 850µm 450µm 450µm 450µm 450µm 450µm 125mm 112mm 100mm	V200CF 4M V200CF 3.55M V200CF 3.55M V200CF 3.55M V200CF 3.15M V200CF 2.5M V200CF 2.5M V200CF 2.36M V200CF 2.24M V200CF 2.24M V200CF 1.8M V200CF 1.8M V200CF 1.6M V200CF 1.6M V200CF 1.4M V200CF 1.4M V200CF 1.12M V200CF 1.12M V200CF 1.12M V200CF 630U V200CF 630U V200CF 630U V200CF 630U V200CF 560U V200CF 355U V200CF 355U V200CF 350U V200CF 450U V200CF 125U V200CF 125U V200CF 125U V200CF 150U V200CF 15U V200CF 15U V200CF 15U V200CF 55U V200CF 38U V200CF 38U V200CF 38U V200CF 38U V200CF 38U	V200CH 4M V200CH 3.55M V200CH 3.55M V200CH 3.15M V200CH 2.5M V200CH 2.5M V200CH 2.36M V200CH 2.24M V200CH 2.24M V200CH 2.24M V200CH 1.8M V200CH 1.7M V200CH 1.7M V200CH 1.7M V200CH 1.7M V200CH 1.7M V200CH 1.4M V200CH 1.4M V200CH 1.12M V200CH 1.12M V200CH 50U V200CH 50U V200CH 50U V200CH 50U V200CH 450U V200CH 18U V200CH 18U V200CH 18U V200CH 18U V200CH 150U V200CH 50U V200CH 38U V200CH 38U V200CH 38U V200CH 32U	V200SF 4M V200SF 3.55M V200SF 3.35M V200SF 3.35M V200SF 2.8M V200SF 2.36M V200SF 2.36M V200SF 2.36M V200SF 2.4M V200SF 2.4M V200SF 1.8M V200SF 1.8M V200SF 1.6M V200SF 1.4M V200SF 1.4M V200SF 1.4M V200SF 1.4M V200SF 1.7M V200SF 1.7M V200SF 1.7M V200SF 1.12M V200SF 3.00 V200SF 3.00 V200SF 3.00 V200SF 3.00 V200SF 4.00 V200SF 4.00 V200SF 5.00 V200SF 3.00	V200SH 4M V200SH 3.55M V200SH 3.55M V200SH 3.55M V200SH 3.15M V200SH 2.36M V200SH 2.36M V200SH 2.36M V200SH 2.24M V200SH 2.24M V200SH 1.8M V200SH 1.8M V200SH 1.6M V200SH 1.6M V200SH 1.18M V200SH 1.18M V200SH 1.18M V200SH 1.4M V200SH 1.4M V200SH 1.25M V200SH 3.00 V200SH 3.00 V200SH 3.00 V200SH 3.00 V200SH 3.00 V200SH 3.00 V200SH 4.00 V200SH 3.15U V200SH 3.00 V200SH 3.15U V200SH 3.15U V200SH 3.00	V300SF 4M V300SF 3.55M V300SF 3.55M V300SF 3.55M V300SF 3.15M V300SF 2.8M V300SF 2.36M V300SF 2.36M V300SF 2.24M V300SF 2.24M V300SF 1.8M V300SF 1.8M V300SF 1.6M V300SF 1.18M V300SF 1.18M V300SF 1.18M V300SF 1.12M V300SF 800U V300SF 800U V300SF 800U V300SF 800U V300SF 42SU V300SF 31SU V300SF 35SU V300SF 35SU V300SF 35SU V300SF 35SU V300SF 35SU V300SF 12SU V300SF 12M V300SF 12SU V300SF 11SU V300SF 15SU V300SF 15SU V300SF 15SU V300SF 15SU V300SF 15SU V300SF 15SU V300SF 5SU V300SF 5SU V300SF 5SU V300SF 5SU V300SF 5SU V300SF 5SU V300SF 3SU	V300SH 4M V300SH 3.55M V300SH 3.35M V300SH 3.35M V300SH 3.35M V300SH 2.5M V300SH 2.5M V300SH 2.24M V300SH 1.8M V300SH 1.8M V300SH 1.7M V300SH 1.5M V300SH 1.4M V300SH 1.25M V300SH 1.12M V300SH 1.12M V300SH 1.12M V300SH 3.00 V300SH 3.00	



ISO Test Sieves

TECH NOTE!

- ISOTest Sieves are available with opening sizes up to 125mm (5in). Please inquire for openings larger than 63mm.
- ISO Test Sieves are fitted with black rubber O-Rings.
- Details for Sieve Verification Services can be found in a separate listing within this section.
- ISO Sieves with 200mm or 300mm frames do not stack with ASTM 8in (203mm) or 12in (305mm) sieves.
- ISO Sieve Cloth can be custom mounted in 8in (203mm) frames.
 These items are non-returnable when supplied as ordered.



8in Diameter Stainless Steel Full Height Test Sieves and Pan



8in Diameter Stainless Steel Half Height Test Sieve



12in Diameter Stainless Steel Full Height Test Sieves



12in Diameter Stainless Steel Half Height Test Sieve

9.6 8IN & 12IN DIAMETER ASTM E11 SUPPLEMENTAL SIEVE SIZES

The latest edition of ASTM E11 incorporates a new range of opening sizes for metric supplemental test sieves that are designed to supplement existing sizes. Gilson is offering these Metric Alternative test sieve sizes with stainless steel cloth installed in conventional 8in and 12in diameter stainless steel frames.

8IN & 12IN DIAMETER ASTM E11 SUPPLEMENTAL SIEVE SIZES							
	8in Diameter Stainless Cloth Stainless Frame		12in Diameter				
Metric Supplemental Sizes			Stainless Cloth Stainless Frame				
0.200	Full Ht.	Half Ht.	Full Ht.	Inter. Ht.	Half Ht.		
56.0mm 40.0mm 35.5mm 28.0mm 20.0mm 18.0mm 10.0mm 9.0mm 7.1mm 5.0mm 4.5mm 3.55mm 3.15mm 2.24mm 1.80mm 1.25mm 1.12mm 900µm 800µm 630µm 630µm 560µm 450µm 450µm 400µm 315µm 224µm 2200µm 160µm 140µm 112µm 100µm 110µm	Full Ht. V8SF 56M V8SF 40M V8SF 35.5M V8SF 28M V8SF 20M V8SF 14M V8SF 11M V8SF 11M V8SF 57.1M V8SF 55M V8SF 3.55M V8SF 3.55M V8SF 3.55M V8SF 3.15M V8SF 3.15M V8SF 1.25M V8SF 1.25M V8SF 1.25M V8SF 1.50M V8SF 1.50M V8SF 1.50M V8SF 1.50M V8SF 1.25M V8SF 1.20M V8SF 2.24M V8SF 2.24M V8SF 2.24M V8SF 2.24U V8SF 2.24U V8SF 2.24U V8SF 2.24U V8SF 2.24U V8SF 1.20U V8SF 1.20U V8SF 1.20U V8SF 1.20U V8SF 2.24U V8SF 3.15U V8SF 3.15U	Wash 56M V8SH 40M V8SH 35.5M V8SH 28M V8SH 28M V8SH 18M V8SH 18M V8SH 11M V8SH 10M V8SH 56M V8SH 55M V8SH 3.55M V8SH 3.55M V8SH 3.15M V8SH 3.15D V8SH 3.15D V8SH 3.15D V8SH 3.15D V8SH 1.20M V8SH 1.20M V8SH 1.30M V8SH 1.30M V8SH 3.30M	Full Ht. V12SF 56M V12SF 40M V12SF 35.5M V12SF 28M V12SF 28M V12SF 18M V12SF 14M V12SF 10M V12SF 14M V12SF 56M V12SF 56M V12SF 3.55M V12SF 3.50M	V12SI 56M V12SI 40M V12SI 35.5M V12SI 28M V12SI 28M V12SI 18M V12SI 18M V12SI 10M V12SI 7.1M V12SI 5M V12SI 3.55M V12SI 3.55M V12SI 3.55M V12SI 3.15M V12SI 3.15M V12SI 3.15M V12SI 1.25M V12SI 1.80M V12SI 1.80M V12SI 1.50M V12SI 1.25M V12SI 1.20U V12SI 200U V12SI 280U V12SI 224U V12SI 200U V12SI 1.20U V12SI 1.20U	V12SH 56M V12SH 40M V12SH 35.5M V12SH 28M V12SH 28M V12SH 18M V12SH 18M V12SH 10M V12SH 16M V12SH 56M V12SH 56M V12SH 56M V12SH 3.55M V12SH 3.55M V12SH 3.55M V12SH 3.55M V12SH 3.55M V12SH 1.80M V12SH 1.80M V12SH 1.80M V12SH 1.80M V12SH 1.80M V12SH 1.80M V12SH 1.95M V12SH 1.90U V12SH 900U V12SH 900U V12SH 315U V12SH 280U V12SH 290U V12SH 160U V12SH 160U V12SH 160U V12SH 160U V12SH 160U V12SH 180U V12SH 180U V12SH 100U V12SH 100U V12SH 80U V12SH 80U V12SH 80U V12SH 80U V12SH 80U V12SH 80U		
56µm 50µm 40µm 36µm	V8SF 56U V8SF 50U V8SF 40U V8SF 36U	V8SH 56U V8SH 50U V8SH 40U V8SH 36U	V12SF 56U V12SF 50U V12SF 40U V12SF 36U	V12SI 56U V12SI 50U V12SI 40U V12SI 36U	V12SH 56U V12SH 50U V12SH 40U V12SH 36U		
36µm	V8SF 36U	V8SH 36U	V12SF 36U	V12SI 36U	V12SH 36U		

9.7 Accessories

ACCESSORIES		
Description	Model	Williams State of the State of
Clean-N-Stor accessories are handy, time-saving devices for emptying, cleaning and weighing functions associated with sieving operations. Inverting an 8in or 200mm sieve on the stainless steel funnel allows quick emptying and cleaning of contents into a receiving scoop or pan. A sieve stack can also be stored on top of the funnel. A scoop and soft-bristle cleaning brush are included with all models. The SSA-801 attaches to the top of the SS-8R case. SSA-802 is a stand-alone model that can be positioned directly over an electronic balance, so sieve fractions can be weighed as the sieve is being cleaned. OBA-15R is an adjustable-height Clean-N-Stor version designed to fit over taller balances.		
Clean-N-Stor Attachment for SS-8R	SSA-801	
Stand-Alone Clean-N-Stor	SSA-802	SSA-802 shown with Sie
Adjustable-Height Clean-N-Stor	OBA-15R	
Sieve Storage Racks The SSA-820 Wall-Mount Sieve Rack is designed for wall-mounted storage of 8 in (203mm) diameter sieves. Sieves are held on edge in eleven individual 3 in (76mm) wide compartments, each holding one full-height or two half-height sieves. Compartment bottoms are neoprene lined and inclined to keep sieves in place. Construction is all stainless steel. Holes are provided for mounting on 16 in (406mm) centers and for bolting racks together vertically and/or horizontally. Rack construction is all stainless steel with rubber feet for optional desk or counter top use. The bottom front flange has a 1-1/4 in (32mm) high area to label slots for sieve sizes. Overall Assembled Dimensions: 34-1/4x9x11 in (870x229x279mm), WxDxH. Est. Ship Wt.: 26lb (12kg). The SSA-822 Adjustable Wall-Mount Sieve Rack for 12 in (305mm) diameter sieves is similar in design to SSA-820, but has slots every 1/2 in (13mm) for variable placement of the eight supplied dividers. Capacity is eight full-height or fourteen half-height sieves. Additional dividers are available in sets of five as SSA-823. Overall Assembled Dimensions: 36-1/4x13x15-3/4in (921x330x400mm), WxDxH. Sieve Rack Units are shipped with instructions for simple user assembly. Est. Ship Wt.: 40lb (18kg). The SSA-803 Adjustable Bench Sieve Rack holds all diameters of sieves up to 12 in (305mm). This rack eliminates clutter and inconvenience of nested storage and facilitates easy retrieval of sieves for speed and efficiency in the lab. Stainless steel rack has non-skid rubber feet, and is supplied with two permanent and two adjustable rubber-coated sieve support rods. Unit accommodates twenty full-height (forty half-height) 8 in sieves, twelve full-height (twenty four half-height) 12 in sieves,		TSA-168 TSA-
or forty full-height 3in sieves. Sizes may also be mixed, and be as small as 3in diameter. Optional SSA-804 Support Rod Set contains two rubber-covered rods, and may be used to increase the capacity for 3in full-height sieves to eighty. Dimensions: 26x13x13in (660x330x330mm), WxDxH. Est. Ship Wt.: 8lb (4kg). Wall-Mount Sieve Rack Adjustable Wall-Mount Sieve Rack Adjustable Bench Sieve Rack	SSA-820 SSA-822 SSA-803	
Small Fine Sieve Cleaning Brush has soft, 100% China bristles in round 3/4in (19mm) ferrule that are tapered for use with fine mesh sieves. Especially handy for 3in diameter or Precision Electroformed sieves and others of small diameter. Overall length is 5in (127mm) with wood handle.	TSA-168	TSA-17
Fine Sieve Cleaning Brush is ideal for cleaning No.16 and finer sieves. Soft bristle, nickeled steel	TCA 170	to the state of th

TSA-170

TSA-172



ferrule, lacquered wood handle, 1-1/4in diameter and 5-3/4in long.

brass wire bristles—perfect for No.30 and coarser wire cloth in round sieves.

 $\textbf{Coarse Sieve Cleaning Brush} \ \text{has an } 8\text{-}1/2 \text{in curved plastic handle with } 1\text{-}1/2 \text{in } x \ 1\text{-}3/4 \text{in of slanted}$

SSA-820 shown with Sieves

